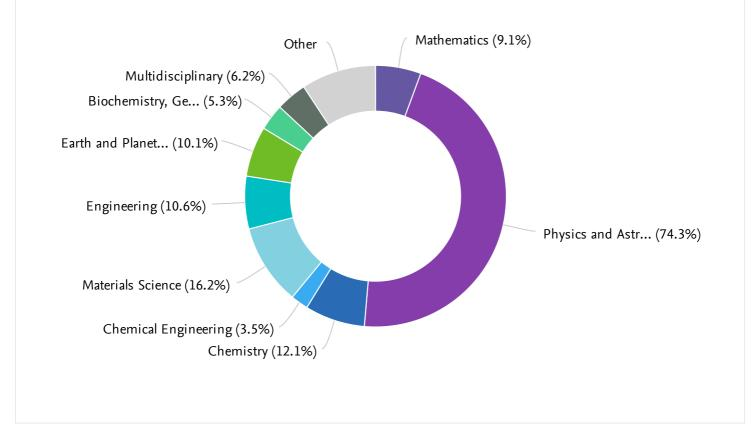
Relatório PPG-IF- Física

Overall research performanceEntity: Física · Year range: 2017 to 2022 · Data source: Scopus, up to 29 Mar 20232,440 ▲111 ▼1.43Scholarly Output
65.9% Open AccessResearchers39,15816.0Citation Count
\$Citations per Publication
\$

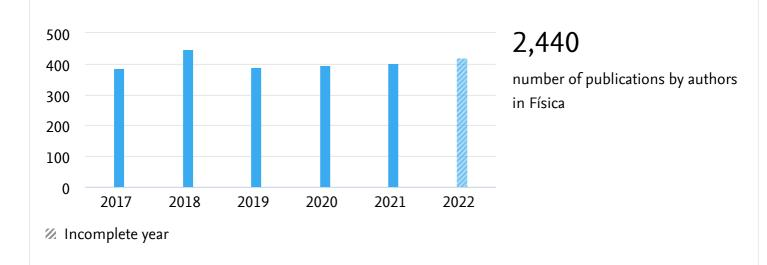
Publication share by Subject Area

Entity: Física · Year range: 2017 to 2022 · Data source: Scopus, up to 29 Mar 2023



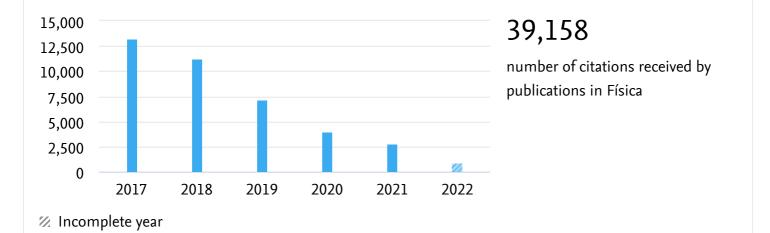
Scholarly Output

Entity: Física · Year range: 2017 to 2022 · Data source: Scopus, up to 29 Mar 2023



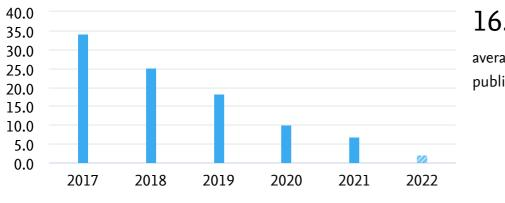
Citation Count

Entity: Física · Year range: 2017 to 2022 · Data source: Scopus, up to 29 Mar 2023



Citations per Publication

Entity: Física · Year range: 2017 to 2022 · Data source: Scopus, up to 29 Mar 2023

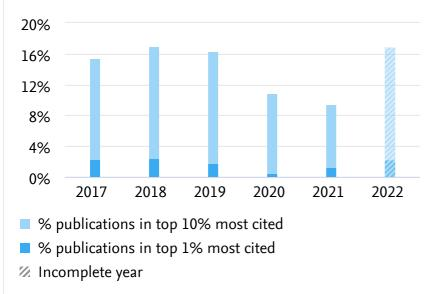


16.0

average number of citations per publication in Física

Incomplete year

Share of publications in Física that are among the most cited publications worldwide **field-weighted**

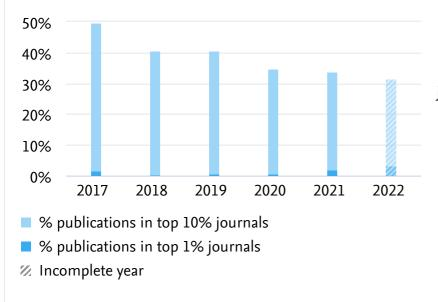


352 (14.4%)

number of publications in the top 10% most cited publications worldwide

Publications in Top Journal Percentiles by CiteScore Percentile

Entity: Física · Year range: 2017 to 2022 · Data source: Scopus, up to 29 Mar 2023



Share of publications in Física that are in the top journals by CiteScore Percentile

896 (38.4%)

number of publications in the top 10% journals by CiteScore

Collaboration

Entity: Física · Year range: 2017 to 2022 · Data source: Scopus, up to 29 Mar 2023

Scholarly Output in Física, by amount of international, national and institutional collaboration

	Metric		Scholarly Output	Citations	Citations per Publication	Field- Weighted Citation Impact
	International collaboration	68.4%	1,668	34,138	20.5	1.75
	 Only national collaboration 	19.0%	464	3,757	8.1	0.79
	 Only institutional collaboration 	11.0%	269	1,151	4.3	0.61
	 Single authorship (no collaboration) 	1.6%	39	112	2.9	0.66

Academic-Corporate Collaboration

Entity: Física · Year range: 2017 to 2022 · Data source: Scopus, up to 29 Mar 2023

Scholarly Output in Física with both academic and corporate author affiliations

Metric		Scholarly Output	Citations	Citations per Publication	Field- Weighted Citation Impact
 Academic- corporate collaboration 	12.1%	296	11,010	37.2	2.57
 No academic- corporate collaboration 	87.9%	2,144	28,148	13.1	1.27

Benchmarking the Publication Year and Field-Weighted Citation Impact

Year range: 2017 to 2023 · Data source: Scopus, up to 29 Mar 2023

